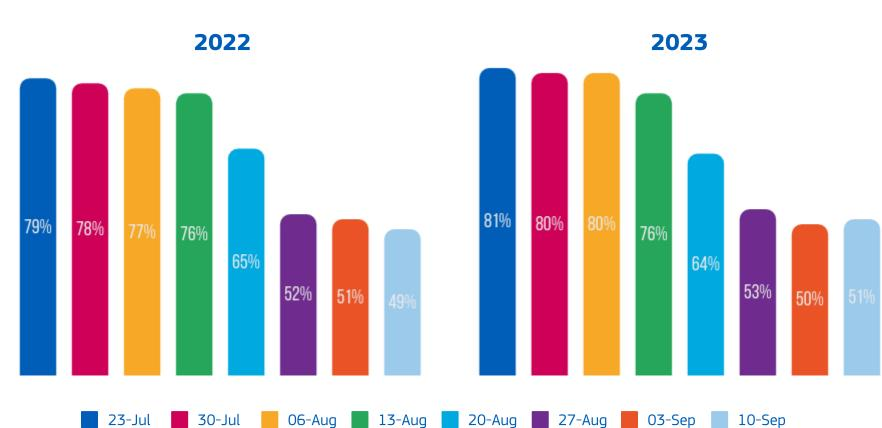
OCCUPANCY - UK & IRELAND



Source: Amadeus' Demand360® Data, as of 14 August, 2023





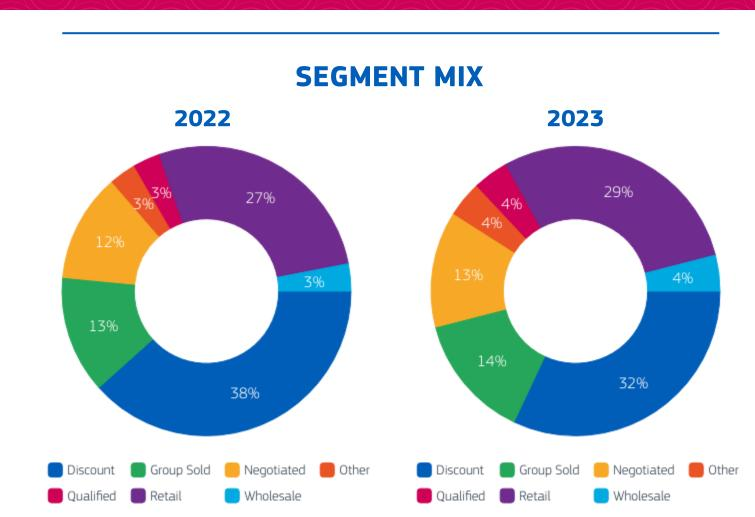
15-30

31-60

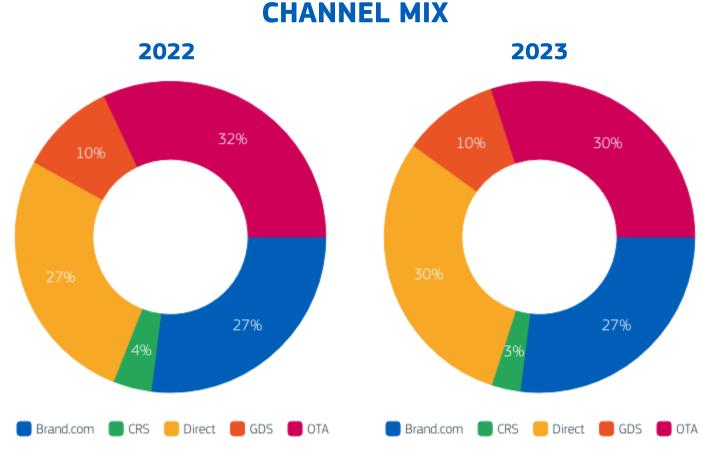
Source: Amadeus' Demand360® Data, as of 14 August, 2023

Get more for less: <u>discover the limited-time Travel Seller Media upfront</u> <u>promotion</u> and advertise directly to travel agents across GDSs >>

2019 **2**021 **2**022 **2**2023



Source: Amadeus' Demand360® Data, as of 14 August, 2023



Source: Amadeus' Demand360® Data, as of 14 August, 2023

Discover <u>3 strategies to win RFP season</u> with Agency360+® >>

TOP SOURCE COUNTRY - TOTAL FLIGHTS August & September 2023

Ireland

UK

30% United Kingdom 40% United Kingdom 21% Spain 15% Spain 8% Greece 11% United States 7% France 8% France 7% Germany 7% Italy 5% Italy **6%** United States 5% Portugal 6% Ireland 5% Turkey **4%** Netherlands 5% Portugal **3**% Ethiopia 5% Germany 2% Poland

Source: OAG, Innovata, Amadeus Airline Schedule Data, as of 15 August, 2023

of our UK & Ireland experts.