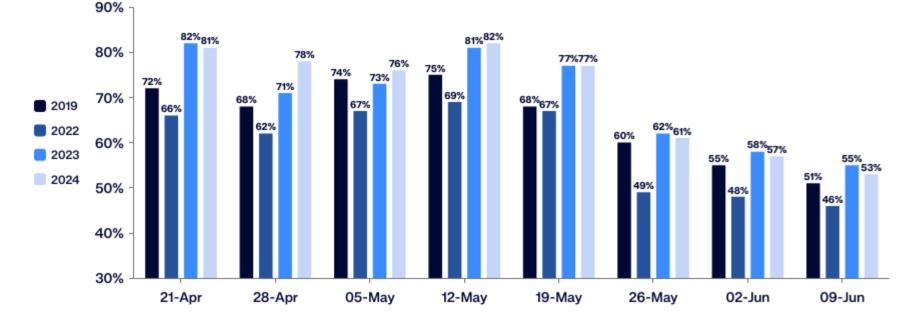
# **aMaDEUS**

# **UK & Ireland Data Insights** May 2024

Amadeus. It's how travel works.

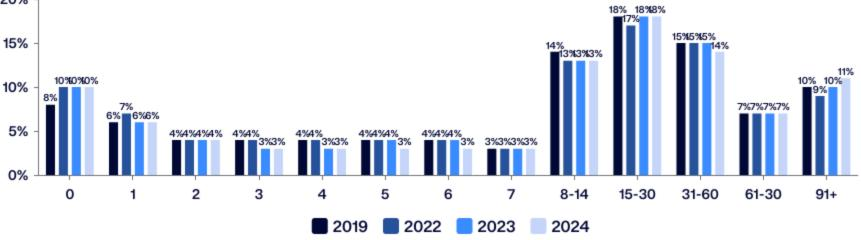


### **Occupancy - UK & Ireland**

Source: Amadeus' Demand360+® Data, as of 17th May 2024

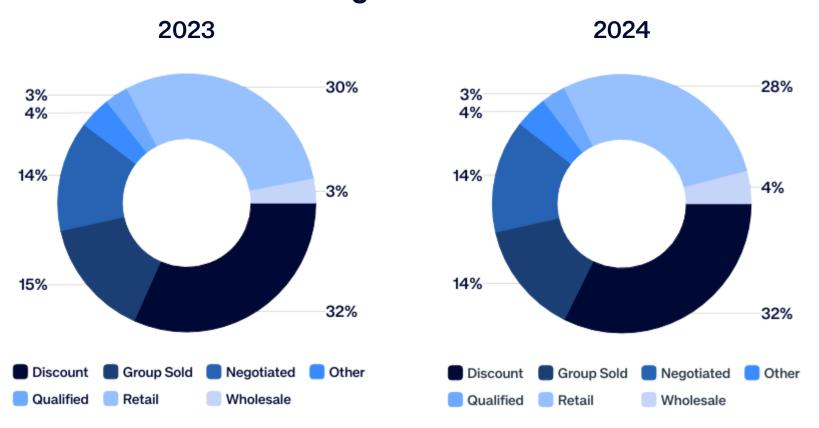


### **Lead Times**



Source: Amadeus' Demand360+® Data, as of 17th May 2024

Ready to increase your direct bookings? <u>Replay the webinar from Amadeus and</u> <u>Google</u> to hear insights into the latest innovations and strategies for success in an evolving metasearch landscape.



**Segment Mix** 

Source: Amadeus' Demand360+® Data, as of 17th May 2024

**Channel Mix** 2024 2023 32% 32% 11% 12% 2% -1%



Source: Amadeus' Demand360+® Data, as of 17th May 2024

Download The Personalization & Direct Bookings Playbook for strategies and tactics on how to increase conversion, both on your website and through booking engines.

## **Top Source Country - Total Flights**

May & June 2024

#### UK



26% United Kingdom 40% United Kingdom 22% Spain 16% Spain 10% USA 8% Italy **8% USA** 8% France 7% Ireland 6% Italy 6% Germany 6% Greece . 6% France **5%** Portugal 6% Germany 5% Netherlands 6% Turkey 2% Ireland 5% Netherlands 2% Poland

Source: Leg level data from Reconciled Airline Schedules, as of 20, 2024

Want to learn more about what Amadeus'

#### Ireland

## Business Intelligence data is showing in your market? Contact us today to arrange a complimentary, personalised analysis with one of our UK & Ireland experts.